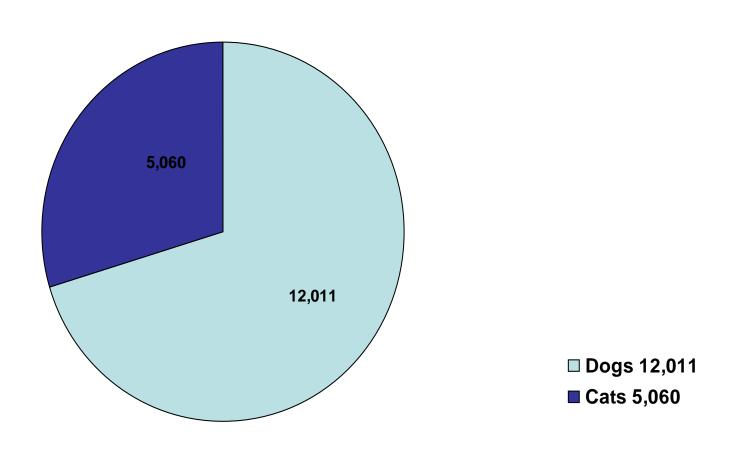
2009 Annual Report

Champaign County Animal Control



Number of Animals Registered in 2009



Cat/Dog Registration Comparison

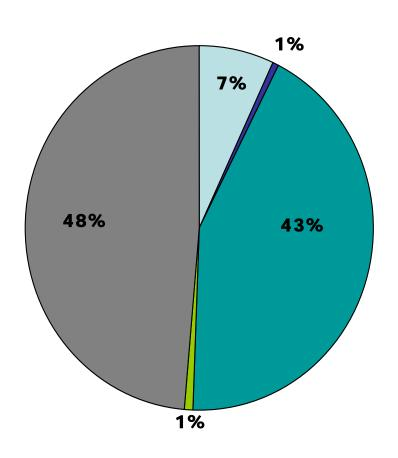
	2006	2007	2008	2009
Dogs Registered	11,348	11,341	12,037	12,011
Cats Registered	4,536	4,389	5,047	5,060

2009 Number of Animals Impounded

	2006	2007	2008	2009
Number of Dogs Impounded	1,091	1,155	1,159	1,203
Number of Cats Impounded	807	790	871	870
Number of Other Animals Impounded	23	28	34	28
Number of Animals Impounded by ACO	1,210	1,313	1,414	1,479
Number of Animals Impounded OTC	710	661	650	622

2009 Cat Impounds

Total number of cats impounded: 870

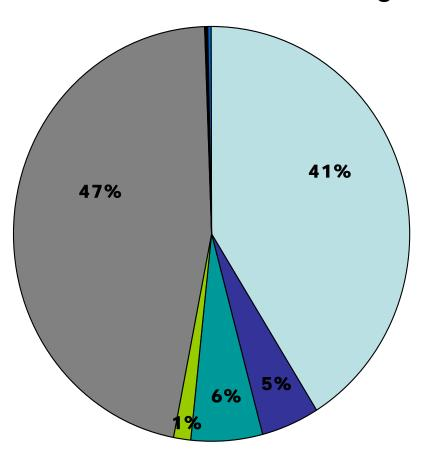


- ☐ Returned to Owner 59
- Transferred to CCHS 5
- **■** Transferred to Cattails 369
- Transferred to CATsNAP 7
- Euthanized 417

^{* 13} Cats are still being held for court at the time of this report

2009 Dog Impounds

Total number of dogs impounded: 1,203



- ☐ Dogs returned to owner 492
- Dogs transferred to CCHS 56
- Dogs transferred to breed recuse 70
- Dogs transferred to other 17
- **Dogs Euthanized 559**
- Dogs adopted 2
- Dogs DOA or died at shelter 3

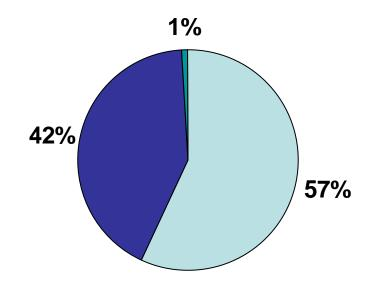
^{*4} dogs are still being held for court at the time of this report

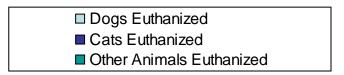
2009 Impounds by City/Village

	2006 Dogs	2007 Dogs	2008 Dogs	2009 Dogs	2006 Cats	2007 Cats	2008 Cats	2009 Cats
Bondville	0	0	0	1	0	0	0	0
Broadlands	6	2	0	9	1	9	0	0
City of Champaign	457	516	478	424	247	247	331	250
County	324	250	376	333	288	301	295	303
Fisher	6	8	6	4	7	1	8	5
Foosland	1	1	1	3	0	0	0	1
Gifford	2	1	8	4	8	3	2	0
Homer	3	7	6	10	13	2	2	4
Ivesdale	0	0	0	1	0	1	0	0
Longview	2	0	0	3	0	0	2	2
Ludlow	2	7	5	23	3	0	16	0
Mahomet	15	23	21	24	31	15	9	11
Ogden	4	2	0	2	5	3	2	4
Pesotum	0	5	5	2	1	0	0	0
Philo	4	5	6	8	7	3	3	3
Rantoul	2	5	2	109	2	3	3	90
Royal	1	3	0	0	0	0	0	0
Sadorus	3	0	2	0	1	1	0	3
Savoy	10	13	9	7	5	8	2	7
Sidney	2	5	3	3	1	4	3	2
St. Joseph	11	13	9	9	4	8	2	6
Thomasboro	1	8	6	9	7	5	0	4
Tolono	11	15	15	16	7	16	15	15
Urbana	224	266	201	203	169	160	176	158

2009 Number of Animals Euthanized

	2006	2007	2008	2009
Number of Dogs Euthanized	425	476	455	559
Number of Cats Euthanized	251	339	421	417
Number of Other Animals Euthanized	12	3	18	7





2009 Report of Animals Transferred

	2006	2007	2008	2009
Number of Dogs Returned to Owner	509	522	587	492
Number of Cats Returned to Owner	56	44	45	59
Number of Other Animals Returned to Owner	0	4	1	2
Number of Dogs Transferred to CCHS	100	72	35	56
Number of Cats Transferred to CCHS	55	32	13	5
Number of Other Animals Transferred to CCHS	6	12	16	2
Number of Cats Transferred to CATsNAP	92	20	15	7
Number of Cats Transferred to Cattails	353	352	349	369
Number of Dogs Transferred to Breed Rescue	39	53	82	70
Number of Other Animals Transferred to Rescue	10	11	2	16
Number of Animals Adopted from ASF	0	18	4	2

2009 Spay/Neuter Surgeries Performed

	2006	2007	2008	2009
Cats Spayed and Neutered	178	468	573	578
Dogs Spayed and Neutered	36	55	31	69
Pit bulls spayed and Neutered	0	0	54	100

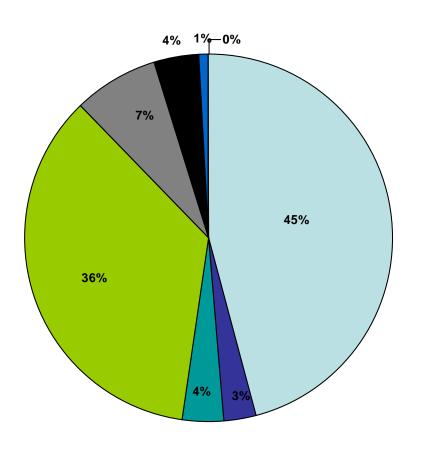
2009 Calls for Service by Village

City/Village	2006	2007	2008	2009
Village of Bondville	3	2	1	5
Village of Broadlands	5	3	3	4
City of Champaign	1432	1570	1452	1442
Village of Fisher	11	19	16	13
Village of Foosland	2	3	3	4
Village of Gifford	4	4	6	12
Village of Homer	4	7	6	12
Village of Ivesdale	7	5	1	6
Village of Longview	9	3	7	16
Village of Ludlow	0	7	5	6
Village of Mahomet	50	49	31	39
Village of Ogden	12	32	16	16
Village of Pesotum	1	8	10	8
Village of Philo	14	17	16	17
Village of Rantoul	1	7	10	16
Village of Royal	5	3	6	1
Village of Sadorus	9	8	9	1
Village of Savoy	23	42	34	45
Village of Sidney	10	10	14	5
Village of St. Joseph	25	24	34	27
Village of Thomasboro	4	10	12	13
Village of Tolono	21	18	22	18
City of Urbana	43	43	76	59
Unincorporated County	507	559	593	590

2009 Dangerous/Vicious Dogs

	2006	2007	2008	2009
Number of Dangerous Dog Investigations	6	7	6	3
Number of Dogs Declared Dangerous	4	7	4	4
Number of Vicious Dog Investigations	0	0	1	0
Number of Dogs Declared Vicious	0	0	1	0

2009 Breakdown of Revenue



- □ Registrations \$217,963
- Fees & Fines \$13,000
- Kennel Services \$18,119
- □ City of Champaign Contract \$169,196
- City of Urbana Contract \$35,660.04
- All Village Contracts \$18,978.43
- **■** Grants \$3200
- ☐ Donations/Gifts \$120

2008/2009 Revenue Totals

	2006	2007	2008	2009
City of Champaign Contract for Service	\$145,931.28	\$149,478.33	\$169,417.34	\$169,417.34
City of Urbana Contract for Service	\$42,750.00	\$39,795.80	\$35,660.04	\$35,660.04
Village Contracts for Service	\$8,953.20	\$9,271.06	\$8,581.49	\$18,978.43
Dog/Cat Registrations	\$204,188.00	\$210,450.00	\$224,518.00	\$217,963.00
Kennel Services	\$17,456.50	\$20,363.37	\$18,101.50	\$18,119.00
Fees/Fines	\$14,852.00	\$15,768.00	\$15,893.00	\$13,000.00
Grants				\$3200.00

2008/2009 Revenue from Cities/Villages

City/Village	2006	2007	2008	2009
Revenue from the Village of Broadlands	\$98.60	\$76.20	\$277.20	\$299.25
Revenue from the Village of Fisher	\$507.20	\$635.80	\$951.90	\$822.20
Revenue from the Village of Foosland	\$625.00	\$122.40	\$46.20	\$165.55
Revenue from the Village of Gifford	\$138.60	\$116.20	\$422.85	\$352.95
Revenue from the Village of Homer	\$384.80	\$96.20	\$212.40	\$858.50
Revenue from the Village of Ivesdale	\$1,250.00	\$625.00	\$0	\$229.25
Revenue from the Village of Longview	\$174.80	\$148.60	\$104.80	\$304.80
Revenue from the Village of Ludlow	\$0	\$357.20	\$244.25	\$609.25
Revenue from the Village of Mahomet	\$1,050.00	\$1,716.00	\$1,113.65	\$1157.00
Revenue from the Village of Ogden	\$625.00	\$52.40	\$207.20	\$590.35
Revenue from the Village of Pesotum	\$0	\$192.40	\$493.54	\$314.80
Revenue from the Village of Philo	\$1,250.00	\$713.60	\$491.35	\$861.45
Revenue from the Village of Rantoul	\$0.00	\$0.00	\$0	\$7,201.85
Revenue from the Village of Royal	\$72.40	\$168.60	\$72.40	\$31.85
Revenue from the Village of Sadorus	\$181.00	\$62.40	\$297.20	\$171.85
Revenue from the Village of Savoy	\$1,875.00	\$1,139.06	\$642.00	\$1,097.00
Revenue from the Village of Sidney	\$178.60	\$369.60	\$343.40	\$369.25
Revenue from the Village of St. Joseph	\$905.80	\$522.00	\$776.80	\$700.35
Revenue from the Village of Thomasboro	\$82.40	\$354.80	\$535.25	\$582.95
Revenue from the Village of Tolono	\$178.60	\$1,802.60	\$1,349.10	\$2,219.90
Revenue from the City of Champaign	\$145,931.28	\$149,478.33	\$169,417.34	\$169,196.00
Revenue from the City of Urbana	\$42,750.00	\$39,795.80	\$35,660.04	\$35,660.04

2008/2009 Expenditures

2006/2007	Personnel	Commodities	Services	Capital
Animal Control Services	\$136,202.75	\$17,401.89	\$16,327.02	\$12,000.00
Animal Impound Services	\$116,477.06	\$19,981.77	\$16,361.93	\$18,096.00
Animal Registrations	\$59,413.98	\$13,589.28	\$9,669.11	\$4,593.30
Administrative	\$61,265.74	\$0.00	\$1,968.21	\$341.48
2007/2008	Personnel	Commodities	Services	Capital
Animal Control Services	\$117,477.86	\$22,425.06	\$14,270.93	\$0.00
Animal Impound Services	\$127,367.16	\$21,017.35	\$17,199.76	\$0.00
Animal Registrations	\$42,478.77	\$11,207.94	\$15,178.54	\$1,235.00
Administrative	\$67,042.75	\$0.00	\$970.60	\$0.00
2008/2009	Personnel	Commodities	Services	Capital
Animal Control Services	\$121,201.69	\$15,725.98	\$16,442.27	\$0.00
Animal Impound Services	\$129,077.43	\$29,748.54	\$12,451.44	\$22,584.00
Animal Registrations	\$36,927.08	\$9,774.35	\$12,174.60	\$0.00

\$359.90

\$3,710.92

\$0.00

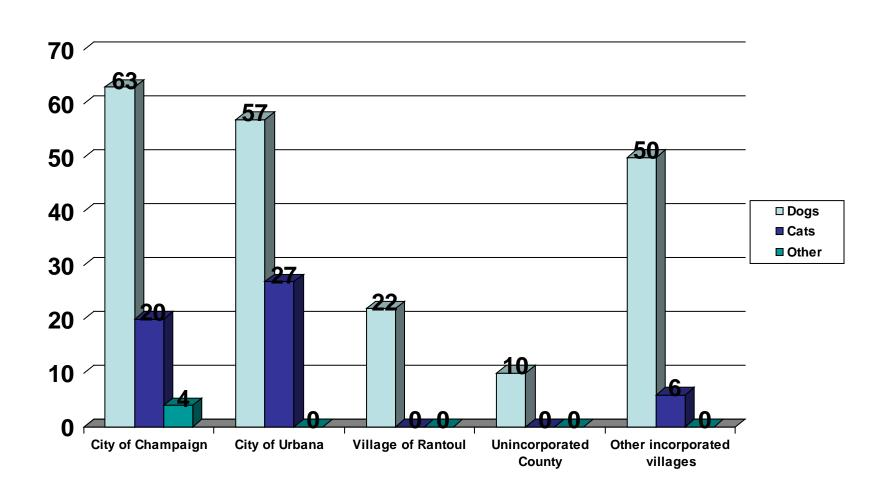
\$63,857.80

Administrative

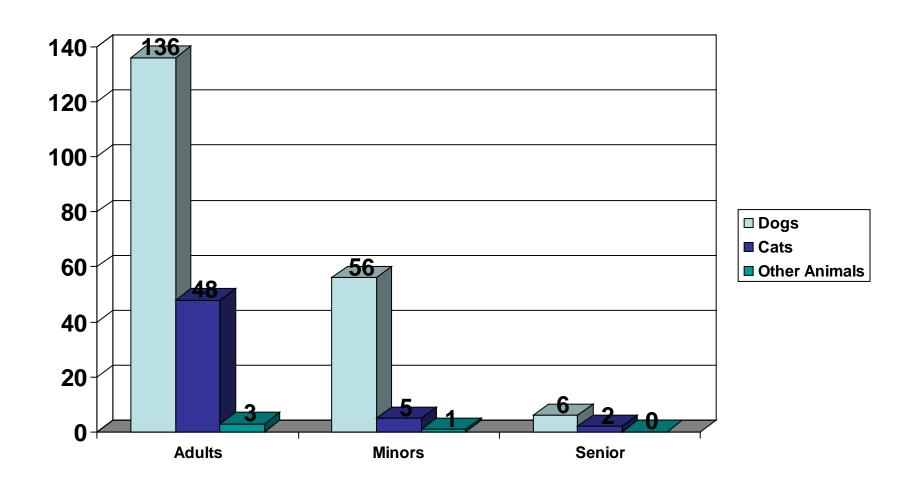
2009 Animal Bite Totals

	2006	2007	2008	2009
Dog Bites	182	143	173	198
Cat Bites	42	47	45	55
Other Bites	0	5	4	4

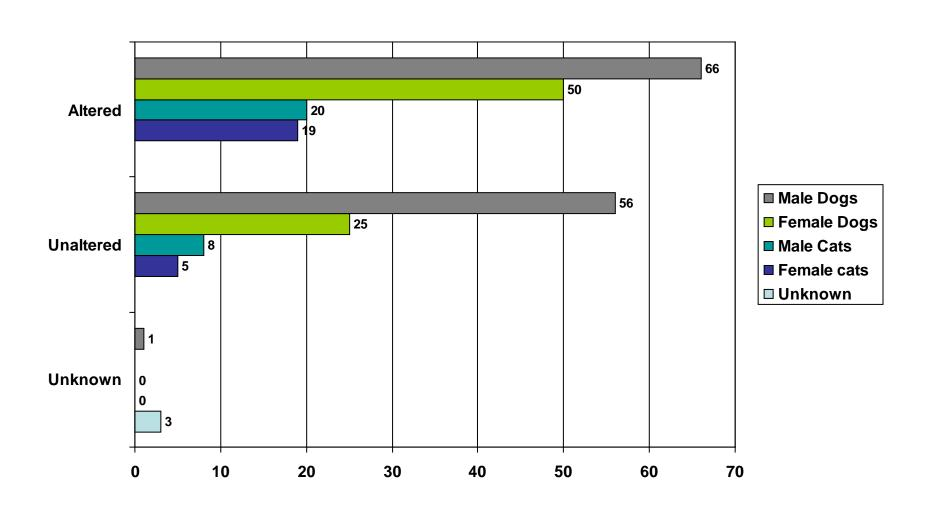
2009 Animal Bites Totals by City/Village



2009 Breakdown of Animal Bites by Age of Victims



2009 Breakdown of Animal Bites By Sex of Animal



2009 Number of Dogs/Cats Vaccinated at Time of Bite

