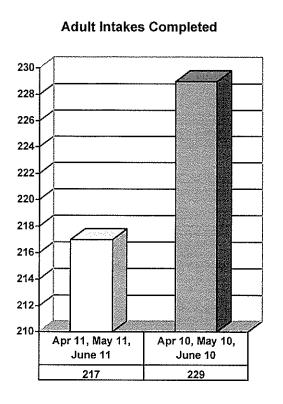
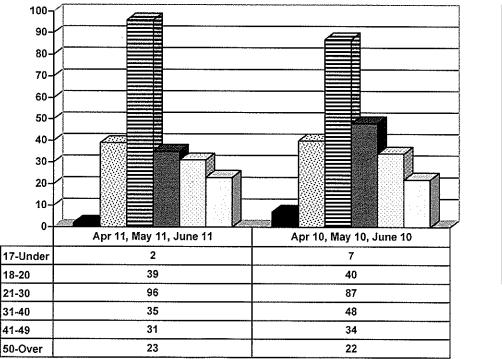
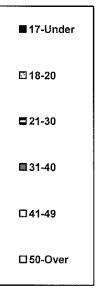
ADULT SUPERVISION INFORMATION MONTHS OF APRIL 2011, MAY 2011 AND JUNE 2011 (Compared against prior year information)



120 100 ■ Male Felony 80 Female 60 Felony 40 Male Other 20 0 Female Apr 11, May 11, Apr 10, May 10, Other June 11 June 10 90 Male Felony 115 40 Female Felony 46 Male Other 67 57 29 Female Other 20

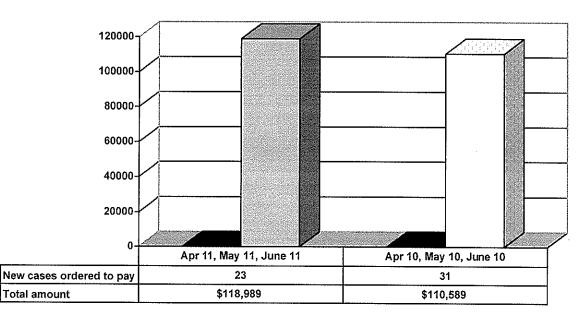






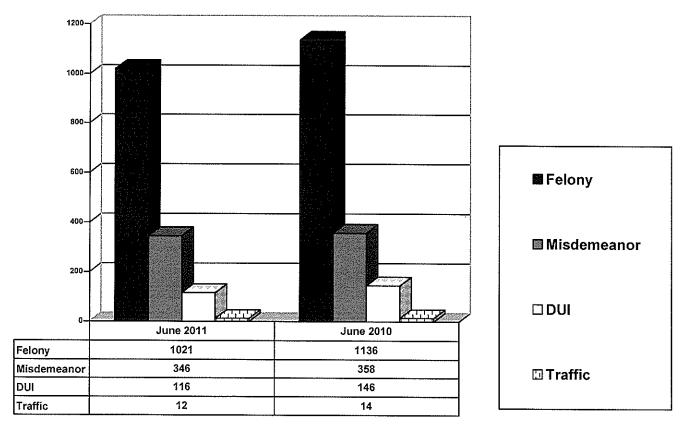
Demographics for Adult Intakes

ADULT SUPERVISION INFORMATION MONTHS OF APRIL 2011, MAY 2011 AND JUNE 2011 (Compared with prior year information)

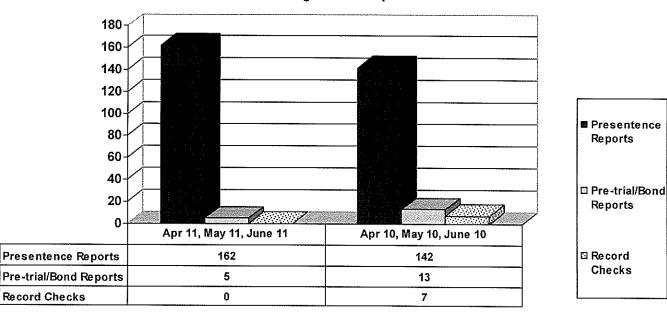


Restitution Ordered in New Adult Cases

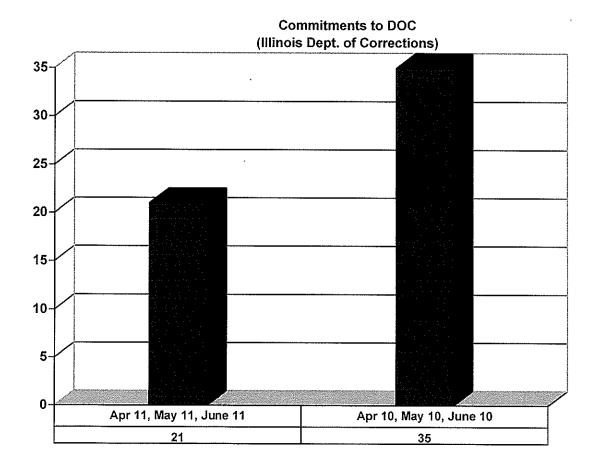
Breakdown of Adult Caseload at end of Reporting Periods



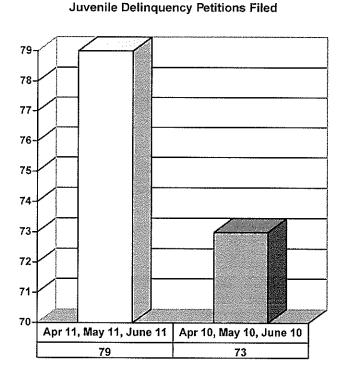
ADULT SUPERVISION INFORMATION MONTHS OF APRIL 2011, MAY 2011 AND JUNE 2011 (Compared against prior year information)

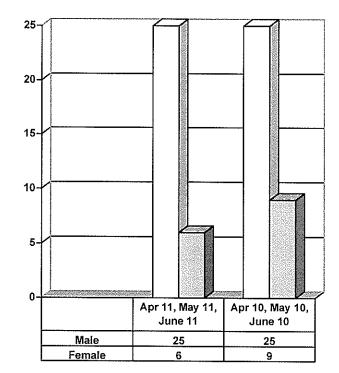


Adult Investigations Completed

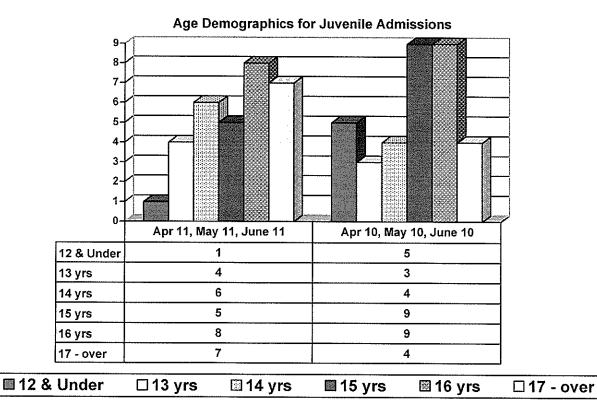


JUVENILE SUPERVISION INFORMATION MONTHS OF APRIL 2011, MAY 2011 AND JUNE 2011 (Compared against prior year information)

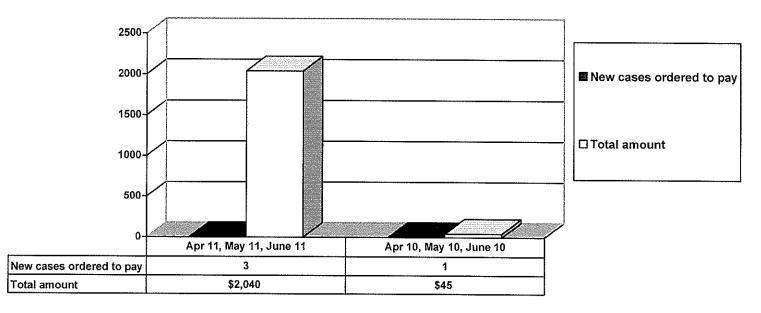




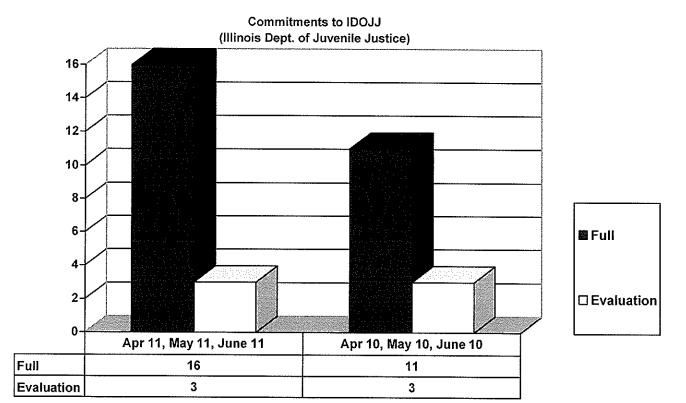
Demographics for Juvenile Admissions



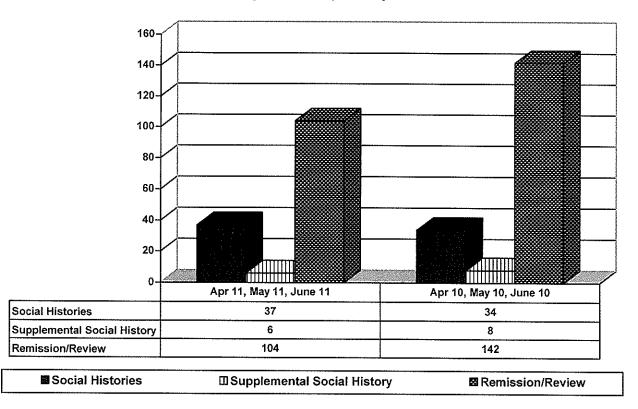
JUVENILE SUPERVISION INFORMATION MONTHS OF APRIL 2011, MAY 2011 AND JUNE 2011 (Compared with prior year information)



Restitution Ordered in New Juvenile Cases



JUVENILE SUPERVISION INFORMATION MONTHS OF APRIL 2011, MAY 2011 AND JUNE 2011 (Compared with prior year information)



Investigations Completed by Juvenile Unit