## JUVENILE SUPERVISION INFORMATION MONTHS OF JANUARY, FEBRUARY, AND MARCH 2022 (Compared to Prior Year)

#### **Juvenile Delinquency Petitions Filed**

# 35 30 25 20 15 10

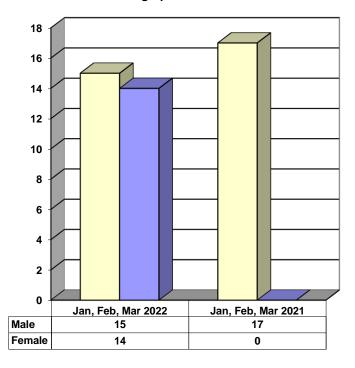
Jan, Feb, Mar 2021

24

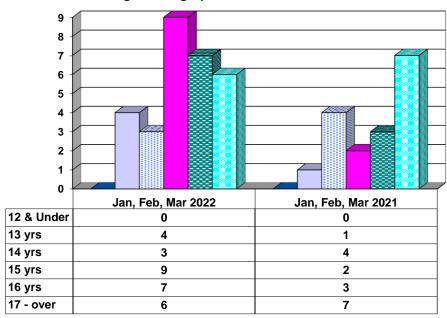
Jan, Feb, Mar 2022

35

#### **Gender Demographics for Juvenile Admissions**

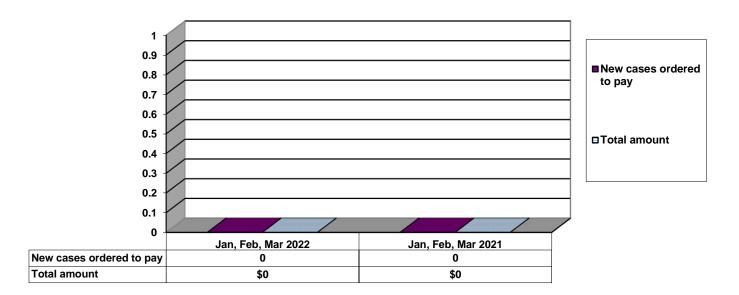


### Age Demographics for Juvenile Admissions

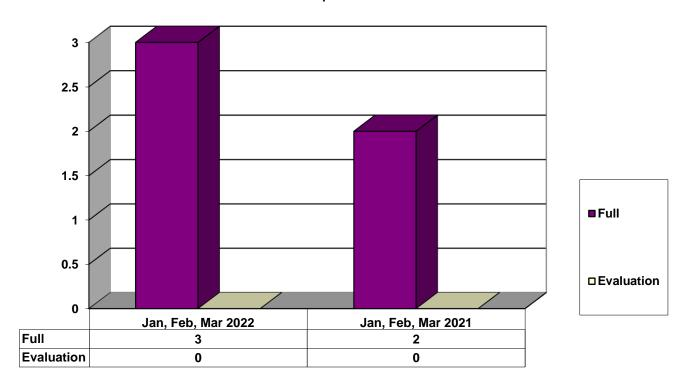


■12 & U	nder □13 yrs	⊞14 yrs	□15 yrs	■16 yrs	□17 - over
---------	--------------	---------	---------	---------	------------

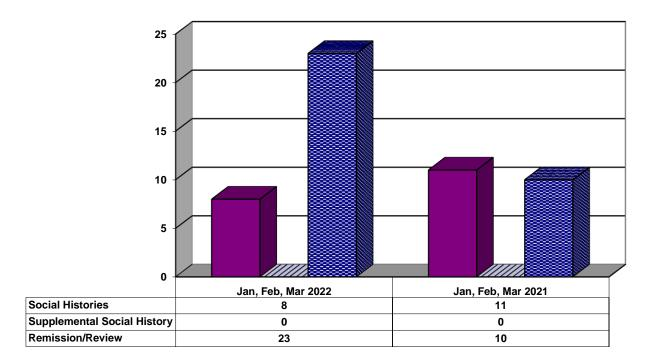
#### **Restitution Ordered in New Juvenile Cases**



#### **Commitments to Illinois Department of Juvenile Justice**

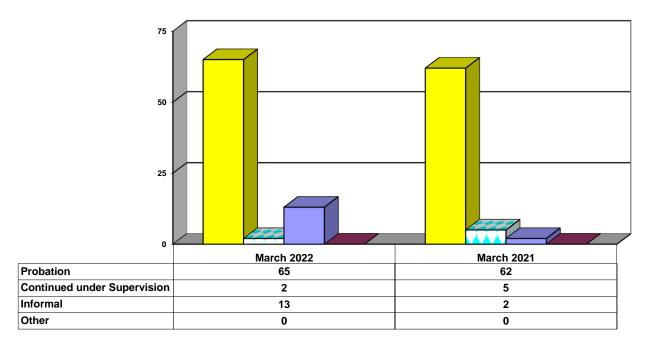


## **Investigations Completed by Juvenile Division**



■Social Histories   Supplemental Social History   Remission/Review	
--	--

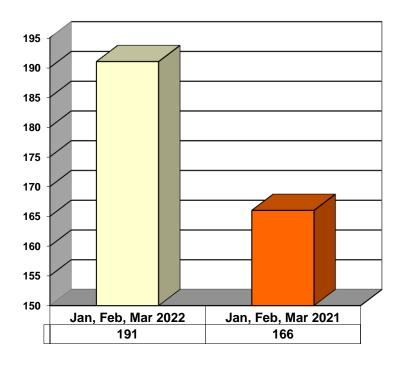
## Juvenile Caseload at End of Reporting Periods



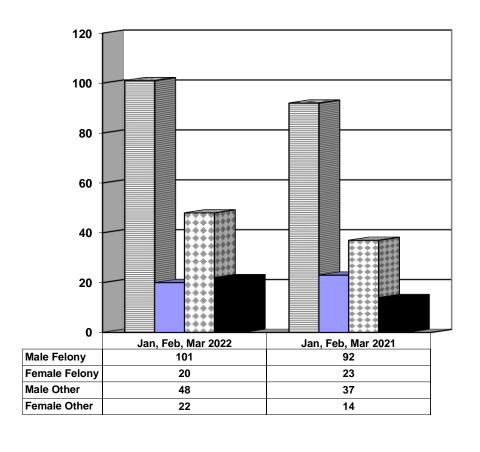
□Probation □Continued under Supervision	□Informal	■Other	
---	-----------	--------	--

## ADULT SUPERVISION INFORMATION MONTHS OF JANUARY, FEBRUARY, AND MARCH 2022 (Compared to Prior Year)

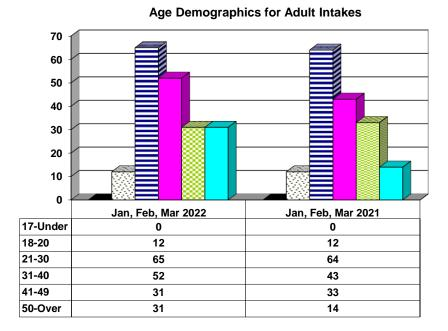
### **Adult Intakes Completed**

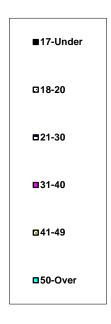


#### **Gender Demographics for Adult Intakes**

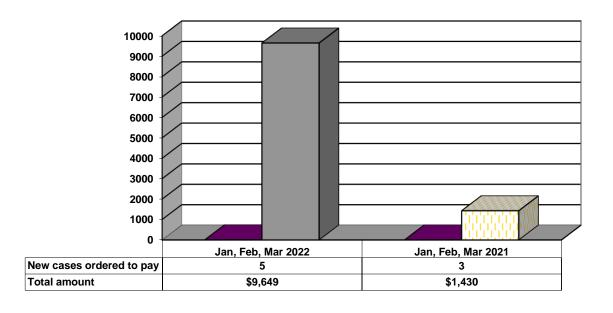




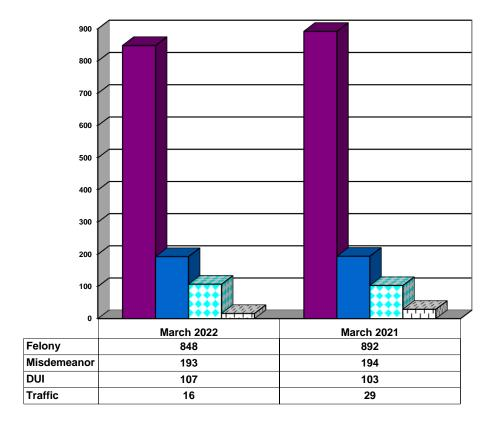


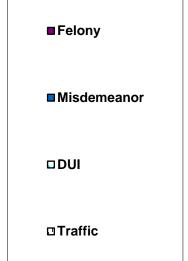


#### **Restitution Ordered in New Adult Cases**

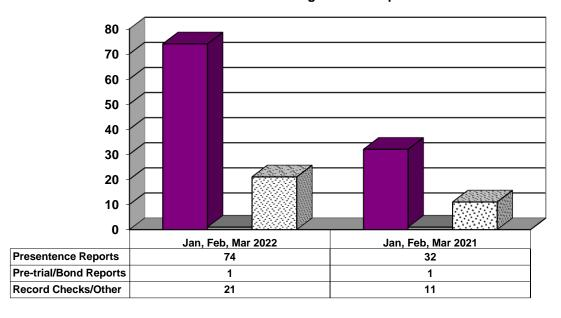


## Breakdown of Adult Caseload at End of Reporting Periods





### **Adult Investigations Completed**





## **Commitments to Illinois Department of Corrections**

