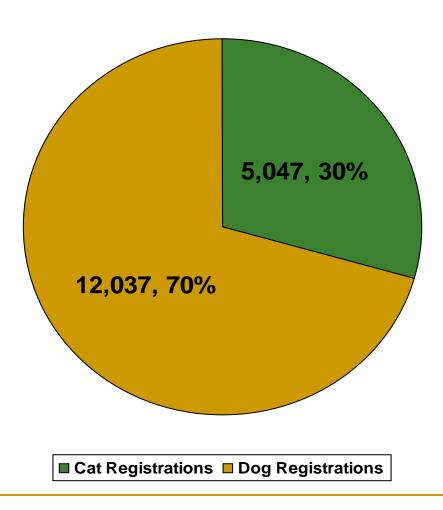
2008 Annual Report

Champaign County Animal Control

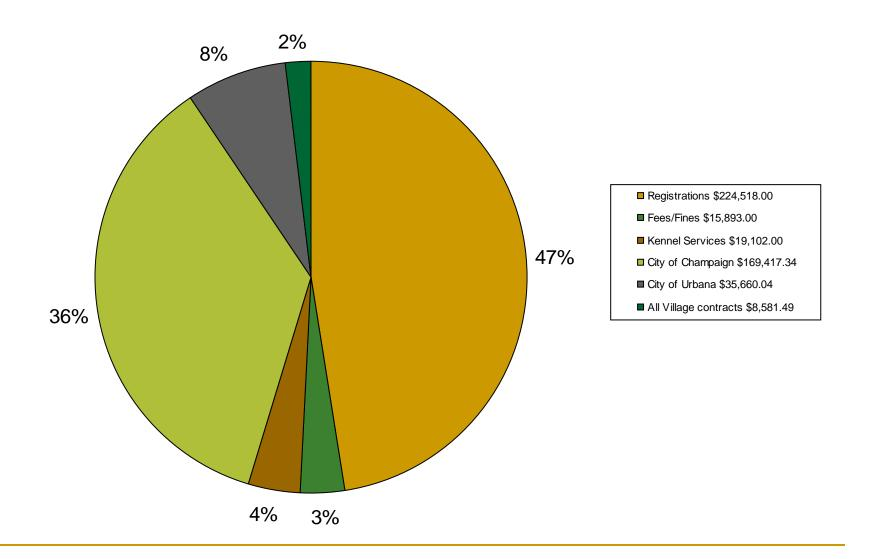
Number of Animals Registered in 2008



2008 Dog/Cat Registration Totals

	2006	2007	2008
Dogs Registered	11,348	11,341	12,037
Cats Registered	4,536	4,389	5,047

FY 2007-2008 Breakdown of Revenue



2007/2008 Revenue Totals

Revenue Source	2006	2007	2008
City of Champaign Contract for Service	\$145,931.28	\$149,478.33	\$169,417.34
City of Urbana Contract for Service	\$42,750.00	\$39,795.80	\$35,660.04
Village Contracts for Service	\$8,953.20	\$9,271.06	\$8,581.49
Dog/Cat Registrations	\$204,188.00	\$210,450.00	\$224,518.00
Kennel Services	\$17,456.50	\$20,363.37	\$18,101.50
Fee/Fines	\$14,852.00	\$15,768.00	\$15,893.00

2007/2008 Revenue from Village/City Contracts

City/Village	2006	2007	2008
Revenue from the Village of Broadlands	\$98.60	\$76.20	\$277.20
Revenue from the Village of Fisher	\$507.20	\$635.80	\$951.90
Revenue from the Village of Foosland	\$625.00	\$122.40	\$46.20
Revenue from the Village of Gifford	\$138.60	\$116.20	\$422.85
Revenue from the Village of Homer	\$384.80	\$96.20	\$212.40
Revenue from the Village of Ivesdale	\$1,250.00	\$625.00	\$0
Revenue from the Village of Longview	\$174.80	\$148.60	\$104.80
Revenue from the Village of Ludlow	\$0	\$357.20	\$244.25
Revenue from the Village of Mahomet	\$1,050.00	\$1,716.00	\$1,113.65
Revenue from the Village of Ogden	\$625.00	\$52.40	\$207.20
Revenue from the Village of Pesotum	\$0	\$192.40	\$493.54
Revenue from the Village of Philo	\$1,250.00	\$713.60	\$491.35
Revenue from the Village of Royal	\$72.40	\$168.60	\$72.40
Revenue from the Village of Sadorus	\$181.00	\$62.40	\$297.20
Revenue from the Village of Savoy	\$1,875.00	\$1,139.06	\$642.00
Revenue from the Village of Sidney	\$178.60	\$369.60	\$343.40
Revenue from the Village of St. Joseph	\$905.80	\$522.00	\$776.80
Revenue from the Village of Thomasboro	\$82.40	\$354.80	\$535.25
Revenue from the Village of Tolono	\$178.60	\$1,802.60	\$1,349.10
Revenue from the City of Champaign	\$145,931.28	\$149,478.33	\$169,417.34
Revenue from the City of Urbana	\$42,750.00	\$39,795.80	\$35,660.04

2007/2008 Expenditures

2006/2007	Personnel	Commodities	Services	Capital
Animal Control Services	\$136,202.75	\$17,401.89	\$16,327.02	\$12,000.00
Animal Impound Services	\$116,477.06	\$19,981.77	\$16,361.93	\$18,096.00
Animal Registrations	\$59,413.98	\$13,589.28	\$9,669.11	\$4,593.30
Administrative	\$61,265.74	\$0.00	\$1,968.21	\$341.48

2007/2008	Personnel	Commodities	Services	Capital
Animal Control Services	\$117,477.86	\$22,425.06	\$14,270.93	\$0.00
Animal Impound Services	\$127,367.16	\$21,017.35	\$17,199.76	\$0.00
Animal Registrations	\$42,478.77	\$11,207.94	\$15,178.54	\$1,235.00
Administrative	\$67,042.75	\$0.00	\$970.60	\$0.00

2008 Animal Control Calls Serviced

City/Village	2006	2007	2008
Village of Bondville	3	2	1
Village of Broadlands	5	3	3
City of Champaign	1432	1570	1452
Village of Fisher	11	19	16
Village of Foosland	2	3	3
Village of Gifford	4	4	6
Village of Homer	4	7	6
Village of Ivesdale	7	5	1
Village of Longview	9	3	7
Village of Ludlow	0	7	5
Village of Mahomet	50	49	31
Village of Ogden	12	32	16
Village of Pesotum	1	8	10
Village of Philo	14	17	16
Village of Rantoul	1	7	10
Village of Royal	5	3	6
Village of Sadorus	9	8	9
Village of Savoy	23	42	34
Village of Sidney	10	10	14
Village of St. Joseph	25	24	34
Village of Thomasboro	4	10	12
Village of Tolono	21	18	22
City of Urbana	43	43	76
Unincorporated County	507	559	593

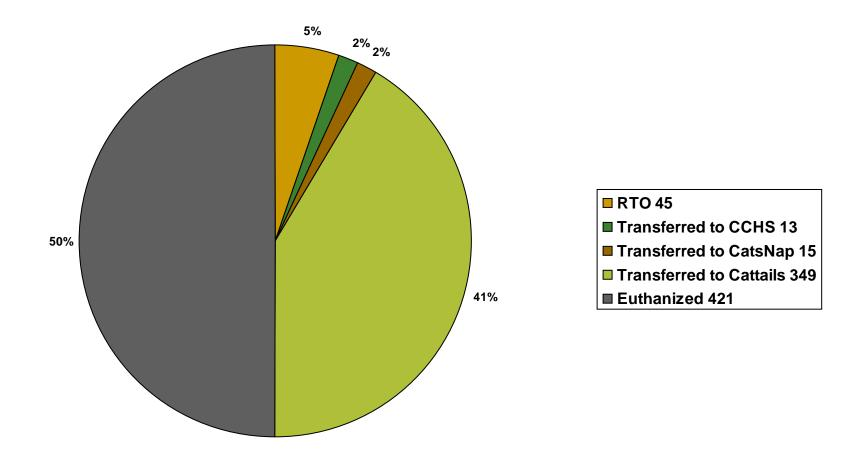
2008 Number of Animals Impounded

	2006	2007	2008
Number of Dogs Impounded	1,091	1,155	1,159
Number of Cats Impounded	807	790	871
Number of Other Animals Impounded	23	28	34
Number of Animals Brought in by ACO	1,210	1,313	1,414
Number of Animals Brought in OTC	710	661	650

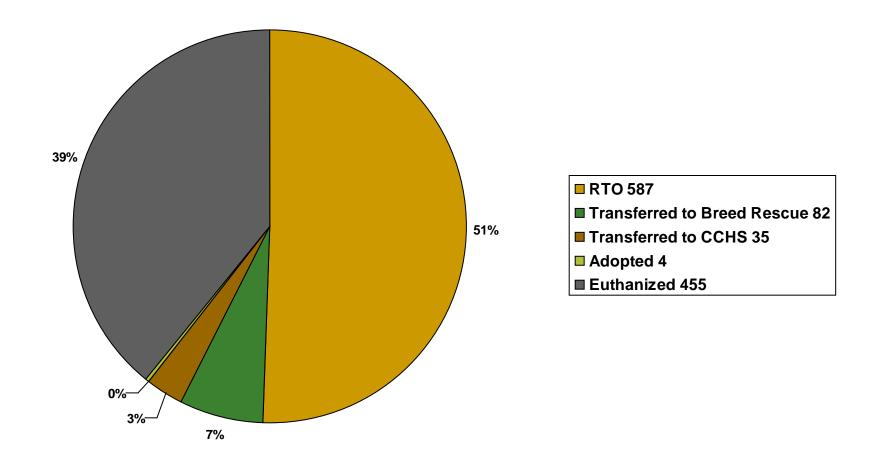
2008 Impound Totals by City/Village

	2006 Dogs	2007 Dogs	2008 Dogs	2006 Cats	2007 Cats	2008 Cats
Bondville	0	0	0	0	0	0
Broadlands	6	2	0	1	9	0
City of Champaign	457	516	478	247	247	331
County	324	250	376	288	301	295
Fisher	6	8	6	7	1	8
Foosland	1	1	1	0	0	0
Gifford	2	1	8	8	3	2
Homer	3	7	6	13	2	2
Ivesdale	0	0	0	0	1	0
Longview	2	0	0	0	0	2
Ludlow	2	7	5	3	0	16
Mahomet	15	23	21	31	15	9
Ogden	4	2	0	5	3	2
Pesotum	0	5	5	1	0	0
Philo	4	5	6	7	3	3
Rantoul	2	5	2	2	3	3
Royal	1	3	0	0	0	0
Sadorus	3	0	2	1	1	0
Savoy	10	13	9	5	8	2
Sidney	2	5	3	1	4	3
St. Joseph	11	13	9	4	8	2
Thomasboro	1	8	6	7	5	0
Tolono	11	15	15	7	16	15
Urbana	224	266	201	169	160	176

2008 Cat Impounds Total Number of Cats Impounded 871



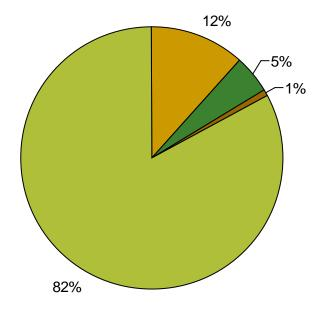
2008 Dog Impounds Total Number of Dogs Impound 1,159




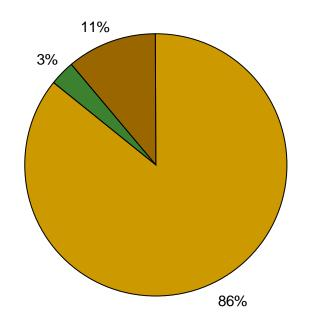
2008 Report of Animals Transferred

	2006	2007	2008
Number of Dogs Returned to Owner	509	522	587
Number of Cats Returned to Owner	56	44	45
Number of Other Animals Returned to Owner	0	4	1
Number of Dogs Transferred to CCHS	100	72	35
Number of Cats Transferred to CCHS	55	32	13
Number of Other Animals Transferred to CCHS	6	12	16
Number of Cats Transferred to CATsNAP	92	20	15
Number of Cats Transferred to Cattails Feline Rescue	353	352	349
Number of Dogs Transferred to Breed Rescue	39	53	82
Number of Other Animals Transferred to Rescue	10	11	2
Number of Animals Adopted from ASF	0	18	4

2008 Transferred Cats and Dogs







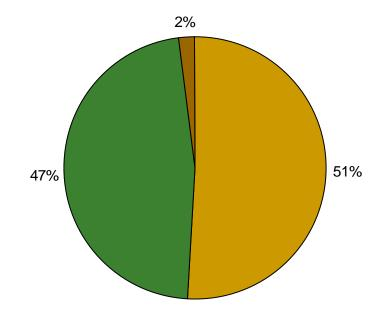


2008 Spay/Neuter Surgeries Performed

	2006	2007	2008
Number of Cats Spayed/Neutered	178	468	573
Number of Dogs Spayed/Neutered	36	55	92

2008 Number of Animals Euthanized

	2006	2007	2008
Number of Dogs Euthanized	425	476	455
Number of Cats Euthanized	251	339	421
Number of Other Animals Euthanized	12	3	18



■ Dogs Euthanized ■ Cats Euthanized ■ Other Animals Euthanized

2008 Dangerous and Vicious Dog Investigations

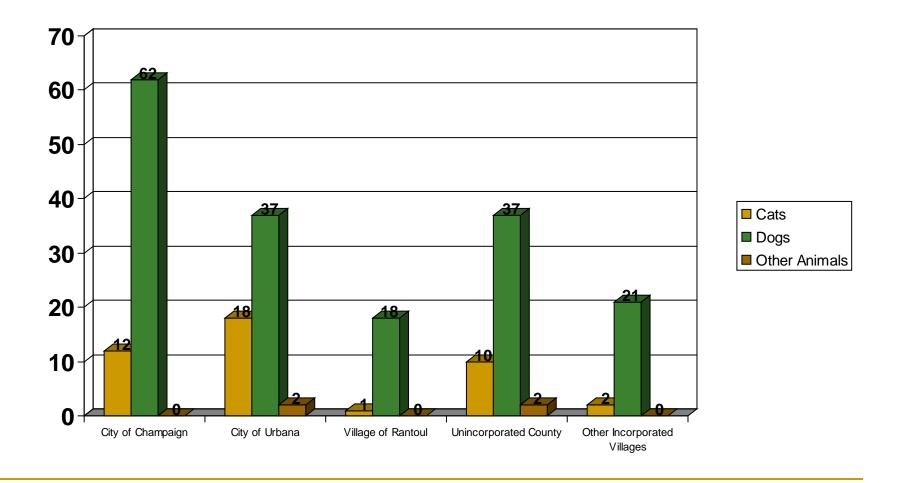
	2006	2007	2008
Number of Dangerous Dog Investigations	6	7	6
Number of Dogs Declared Dangerous	4	7	4
Number of Vicious Dog Investigations	0	0	1
Number of Dogs Found Vicious	0	0	1

2008 Bite Statistics

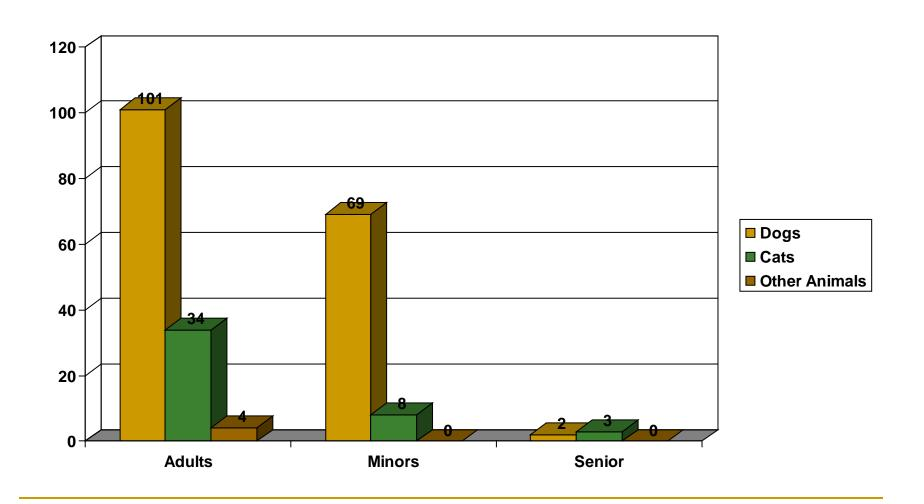
2008 Animal Bites Totals

	2006	2007	2008
Dog Bites	182	143	173
Cat Bites	42	47	45
Other Animal Bites	0	5	4

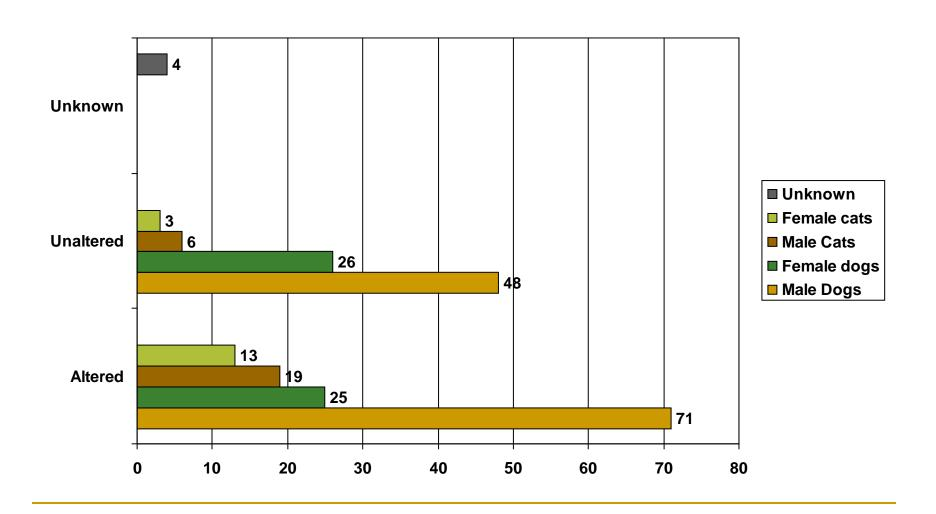
2008 Animal Bite Totals by City/Village



2008 Breakdown of Animal Bites by Age of Victims



2008 Breakdown of Animal Bites by Sex of Animal



2008 Number of Dogs/Cats Vaccinated at Time of Bite

